#### **FUND OBJECTIVE**

To maintain and ideally grow the capital value of a unit over time while paying a stable, sustainable and competitive distribution rate.

### **INVESTMENT COMMENTARY**

# **Global Economy**

The IMF latest forecasts project a decrease in economic growth at minus 4.4 percent in 2020 but are more optimistic in regard to 2021 global growth which is projected at plus 5.2 percent. In a note accompanying the publication of these forecasts the IMF states that "the global economy is climbing out from the depths to which it had plummeted during the COVID-19 related lockdown in March to May of 2020 but with the COVID-19 pandemic continuing to spread, many countries have had to defer reopening of the economy and reinstate lockdowns to protect susceptible populations". Economic forecasting is therefore an even more uncertain science in today's dislocated social and economic environment and is likely to remain so until there has being a successful and proven roll-out of a COVID-19 vaccine to the worlds' population.

# **Equity Markets**

The Equity Benchmark return for the year to end December 2020 was plus 1.4%. The wider European equity index produced a positive return of 4.25% but the FTSE All share declined by 9.75%. The US market fared better (as in recent years) the benchmark S&P index gained 15%.

Following a strong performance in 2019, equity markets sold off aggressively from all-times highs in February as the growing and devastating impact of COVID-19 became evident.

The US equity market recovery was assisted by monetary stimulus support, but perhaps more forcefully by political support as highlighted by an increasing budget deficit which is now expected to exceed \$3.3 trillion (16% of GDP) in 2020, the largest deficit since 1945, (versus 5% forecasts at the start of the year). European equites also recovered strongly from their mid-march lows helped in-part by ECB support but the economic boost from the substantial and coordinated approach by European political leaders to deal with the COVID-19 crisis probably had a greater impact. US and European equity returns were both boosted by currency appreciation due to weaker sterling. UK equities underperformed (again) as a less than convincing outcome to Brexit related trade negotiations dented confidence in FTSE stocks.

## **Bond Markets**

European, UK and US bond yields rallied as economic forecasts were slashed as the COVID-19 pandemic spread with 10-year yields in the US trading below 0.5%, UK gilts close to 0% and German yields trading as low as -0.75% during the reporting period. These yield levels are incompatible with the Fund's objective; hence the manager continues to adopt a diversified strategy owning higher yielding (lower rated) bonds. It should be noted that bond exposure is below benchmark allocation to fixed income securities.

#### **Other Asset Classes**

Property investments produced close to zero full year returns in 2020 as 4.5/5% income/dividend yields were largely offset by falling capital values as the growing 'work from home' theme (expected to extend beyond lockdown) combined with rent collection challenges (mainly) in the retail sector drove prices lower. Allocations to Private Equity ventures displayed positive returns of 10% approx. significantly higher than the Equity Benchmark.

The use of a basket of Gold and specific Mining stocks acts as a form of portfolio insurance and continue to provide a hedge against potential financial market volatility. The policy of holding precious metals and mining stocks was vindicated in 2020 as returns from this sector was a little over 30% for the year.

#### **PERFORMANCE**

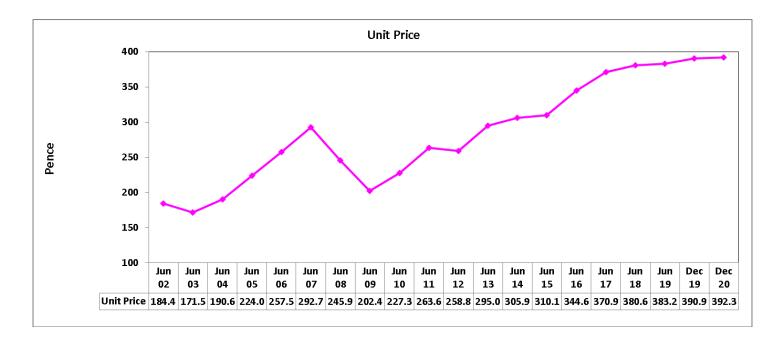
### Total Returns as at 31 December 2020 (3 Years & 5 Years Annualised):

Annualised Total Returns %:	1 Year	3 Years	5 Years
RB General Unit Trust (NI)	3.3	4.2	8.4
Benchmark*	4.4	5.1	9.0
RB General Unit Trust (NI) Capital	0.4	1.0	5.0
UK Inflation (CPI)	0.6	1.3	1.7

<sup>\*</sup> Benchmark from 1 January 2019: Equities 65%, Bonds 25%, Cash 5% (25% Stoxx Europe 600, 25% FTSE All- Share, 15% S&P 500, 10% Euro broad market, 20% Sterling broad market, 5% Cash

In 2020, the capital value of the Fund increased by 0.4% while the total return (capital and income) was 3.3%. Performance is below benchmark as a result of the Fund's deliberate higher exposure to dividend paying stocks and a lack of exposure to lower dividend paying stocks e.g., high multiple Tech and Growth stocks which outperformed. The Investment Committee, as part of its oversight and supervisory duties, has endorsed this strategy which has, over time, delivered against the fund's objective.

# The historic price of a unit is detailed in the below chart.



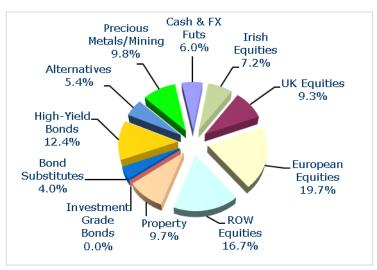
#### TRUST ASSET DISTRIBUTION

The market value of the investments, including the value of the capital deposit account was £60.1m.

## The ten largest holdings at 31 December 2020 were:

	% of Fund		<u>% of Fund</u>
1. Cash	6.0%	6. Irish Proper	ty Unit Trust 1.9%
2. Avenue Properties (NI)	3.3%	7. Cameco	1.9%
3. Viridian 4.75% 2024	2.1%	8. Evonik	1.8%
4. BOI 10.1% Pref	2.0%	<ol><li>Vaneck Gol</li></ol>	ld Miners 1.7%
5. AIB 12.5% 2035	2.0%	10. Group Brux	xelles Lambert 1.7%

The investment profile in terms of distribution of the assets (by value) at 31 December 2020 is displayed in the following chart:



## INCOME DISTRIBUTION TO UNIT HOLDERS

The interim and final distributions were maintained at the 2019 levels of 4.5 cent per unit and 6.3 cent per unit respectively, resulting in a total distribution for the year of 10.8 cent per unit.

The Trust has a dividend reserve policy that targets a level of 2% of Fund value. The Dividend Equalisation Reserve (DER) will not be allowed to exceed 4% of Fund value and at least 80% of net income in any individual year will be distributed to unit holders. A healthy reserve aids the management of a stable and sustainable distribution going forward.

Based on the value of a unit at 31 December 2020 of £3.923, and a full year distribution of 10.8 pence, the distribution yield was 2.75%. (The comparative figures for 31 December 2019 showed a yield of 2.76% based on a unit value then of £3.91 and a full year distribution of 10.8 pence). During the year there was a withdrawal of £0.176m from the Dividend Equalisation Reserve resulting in a DER of £1,035m or 1.7% of the net asset value of the fund.

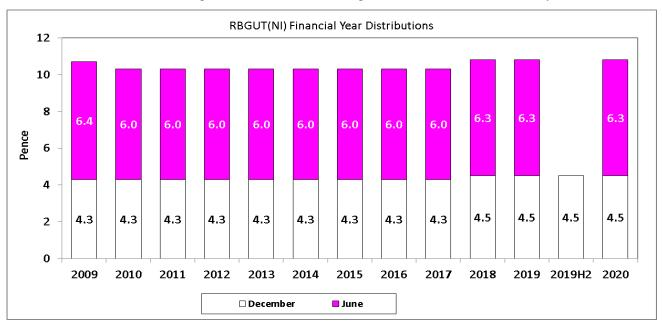
There were net outputs of £0.2m to the Fund for the year to 31 December 2020, reflecting new cash of £0.54m less redemptions of £0.74m.

## **Environmental and Social Governance (ESG)**

In the reporting period, the Investment Committee monitored and carried out an assessment of individual stock holdings within the various portfolios and reported to the Representative Body that it was satisfied that the investment managers remain sensitive to the Church's concerns and expectations with regard to Environmental, Social and Governance (ESG) issues. Environmental sustainability remains high on the agenda and the Committee is continuing to monitor best practice and developments in this area and to seek to lower the climate change impact within its portfolios

# Income Distributions (2010 – 2020) - Financial Year-End 31 December 2020

(Financial Year-End 30 June 2009 up to 30 June 2019, six-month period to end December 2019, full year to end December 2020)



### **OUTLOOK**

The near-term outlook for economies and financial markets will most likely be determined by the timeline required to roll out an effective and successful COVID-19 vaccine to the world's population. The resilience of markets in the face of ongoing lockdowns and deferred reopening of economies has being most impressive, but a note of caution must be expressed at the historically high valuation metrics that equity markets presently trade at, i.e., as equities continue to rally, so also the valuation multiple (Price/Earnings P/E) has continued to rise.

The other side of the argument is that due to ongoing, massive and unprecedented Central Bank buying of bonds (QE) and zero per cent interest rates, the bond market remains 'mis-priced' although it is acknowledged bond markets produced positive returns in the last year (once again), an argument compounded by cash deposits increasingly earning negative interest.

The fund is invested on the longer-term horizon and as such is biased towards a normalization of the world economy, (post a COVID-19 vaccine). In the near-term the timeline of such a normalization will determine the funds ability to pay a sustainable dividend without relying on additional support from the Dividend Equalisation Reserve (DER); thereafter the capital value of the fund will come under threat if consumer and investor confidence dissipates; most likely if that same confidence in fiscal and monetary supports so crucial in the recovery of market from their March 2020 lows were to erode.

In-house Investment team The Representative Church Body January 2021