

RB GENERAL UNIT TRUST (REPUBLIC OF IRELAND)

Summary of Annual Report and Financial Statements

Year ended 30 June 2014

WHO MAY INVEST IN THE RB GENERAL UNIT TRUST (RI)

The RB General Unit Trust (RI) is open to charitable trusts donated and bequeathed to, or accepted by, The Representative Church Body (RCB) for specific/general purposes of the Church of Ireland and for parishes and dioceses in the Republic of Ireland.

It is also open to trust funds administered by trustees other than the RCB where the specific purposes of the trusts are for the benefit of the Church of Ireland.

The RCB must receive all necessary documentation/information (copy of will or governing instrument, terms of trust, etc) prior to date of investment.

In some instances the RCB may request a disclaimer to be completed by a parish, diocese or other trust fund prior to investment in order to indemnify The Representative Church Body in its role as trustee, fund manager and administrator.

Inquiries or clarification on the acceptance of new trusts should be addressed to the Head of Trusts, The Representative Church Body, Church of Ireland House, Church Avenue, Rathmines, Dublin 6 (telephone + 353 1 4978422).

RB GENERAL UNIT TRUST (RI)

STATUS

The Trust was established on 1 January 1991 under a Deed of Trust granted by the Commissioners of Charitable Donations and Bequests for Ireland (the "Charity Commissioners") in accordance with the statutory provisions of the Charities Act, 1961.

FUND OBJECTIVE

To at least maintain the capital value of the Fund in real terms over time while paying a stable, sustainable and competitive distribution rate.

VALUATION

The Trust portfolio is valued at market prices at the end of each month and the price of new units acquired reflects the income accrued by the Trust in the period.

PURCHASES / SALES

Units in the Trust may be bought or sold on the first day of every month. Income acquired on new units on any issue date is reflected in the unit distribution at the end of the distribution period. Income accrued since the previous distribution date is not reflected in the price of a unit when units are sold.

CHARGES

A charge of 1% to cover market transaction costs is included in the purchase price of new units. No charge is made on unit sales.

The costs of administering the Trust are borne by The Representative Church Body. However, in order to defray these costs, a 5% charge on the distributed income of the Trust is taken (subject to the maximum permitted under the Trust Deed approved by the Charity Commissioners).

TRUSTEE AND MANAGER

The Representative Church Body (which is an incorporated trustee body for the Church of Ireland with full charitable status) is Trustee under the terms of the Trust Deed approved by the Charity Commissioners.

The Investment Committee of The Representative Church Body, and its investment team, formulate investment policy and manage the Trust on behalf of the Trustee.

MANAGER'S REPORT – YEAR TO 30 JUNE 2014

Investment Performance

The capital value of a unit in the Trust rose strongly by 10.9% while the total return (capital and income) was 15.1%. This compares with the fund benchmark of 19.3% which is based on a much higher equity holding. The Fund underperformed in the second half of 2013 as the market rewarded risk. Defensive blue chip companies and dividend stocks underperformed on a relative basis whilst small cap growth companies and highly valued technology stocks raced ahead.

The Portfolio performed better in H2 but more importantly the 3 and 5 year returns show a strong outcome.

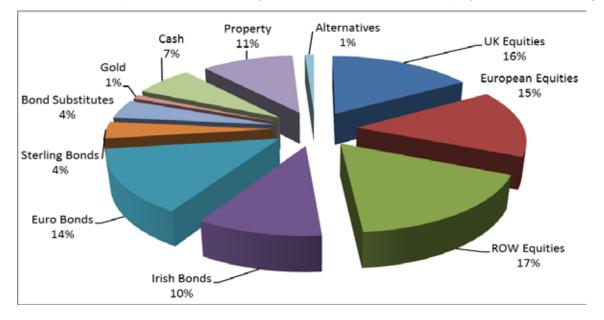
Annualised returns of the Trust compared with the Fund Benchmark and inflation over the past five years were:

Annualised Total Returns %:	6 Months	1 Year	3 Years	5 Years
RB General Unit Trust (RI)	10.4	15.1	14.6	12.0
Benchmark*	7.2	19.3	12.9	11.9
RB General Unit Trust (RI) Capital	8.0	10.9	9.9	7.5
ROI Inflation (CPI)	0.9	0.4	0.9	0.9

* Benchmark from 1 January 2014 Equities 70%: 2/3 Stoxx Europe 600; 1/3 S&P 500 Bonds 30%: 1/3 Irish Govt, 1/3 Euro Broad Market, 1/3 Sterling Broad Market

Portfolio Composition

The investment profile of the Trust (by value at 30 June 2014) is displayed in the following chart:



The ten largest equity holdings at 30 June 2014 were:			
	% of Fund		% of Fund
Eni	1.7	Dragon Oil	1.6
Fairfax Financial	1.7	Zurich Financial	1.6
Healthcare REIT	1.7	Yara	1.6
Kinder Morgan	1.7	Johnson & Johnson	1.5
E.On	1.7	Sarasin Global Higher Dividend	1.4

Unit Details

Date	Unit Value (Cent)	Number of units in issue	Fund Value
30 June 2013	303.18c	52,445,678	€159.004m
30 June 2014	336.19c	52,873,561	€177.756m

Income Distributions

The ex dividend and payment dates and the cent per unit paid by the Trust in the year ended 30 June, 2014 were:

Half year to	XD date	Payment date	Cent per unit
31 December 2013	30/11/13	31/12/13	4.0c (4.0c)
30 June 2014	31/05/14	30/06/14	7.0c (7.0c)

As shown above, income distributions totalling 11.0 cent per unit were paid in the year ended 30 June 2014 (year ended 30 June 2013, 11.0 cent).

Dividend Policy

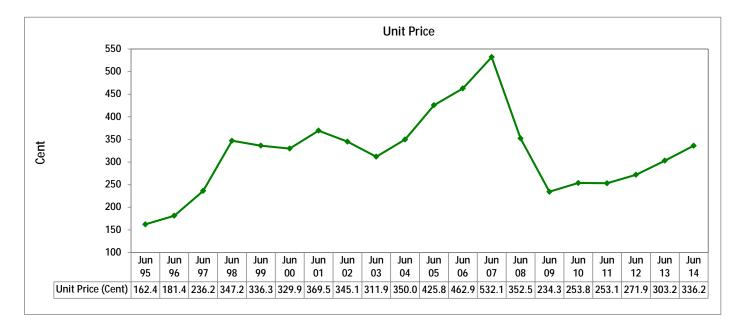
The Trust has a dividend reserve policy that targets a level of 2% of Fund value. The Dividend Equalisation Reserve (DER) will not be allowed to exceed 4% of Fund value and at least 80% of net income in any individual year will be distributed to unit holders. A healthy reserve aids the management of a stable and sustainable distribution going forward.

Moderate growth continued in dividends as corporate earnings remained resilient during the year and the Trust agreed to maintain its interim distribution at 4.0 cent and its final distribution at 7.0 cent. In addition, a sum of $\notin 0.242$ m was transferred to the Dividend Equalisation Reserve as at 30 June 2014 in line with the DER policy. The balance in the Reserve at the financial year end was $\notin 3.417$ m or 1.9% of Fund value (2013: $\notin 3.175$ m).

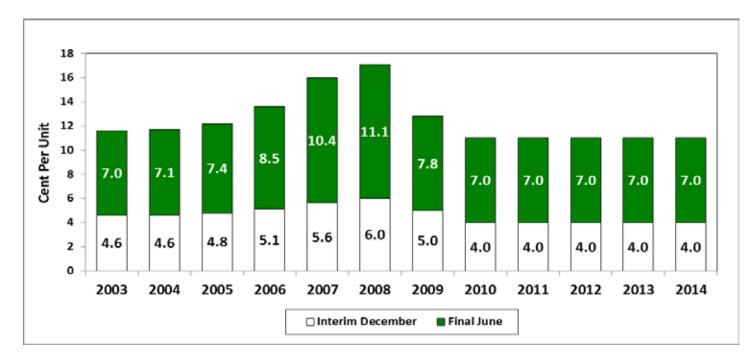
Current Yield

Based on the value of a unit at 30 June 2014 of \in 3.36, and a full year distribution of 11.0 cent, the distribution yield was 3.27%. (The comparative figures for 30 June 2013 showed a yield of 3.63% based on a unit value then of \in 3.03 and a full year distribution of 11.0 cent). *Note: As the price of a unit increases the distribution yield falls.*

PERFORMANCE STATISTICS (Unit Value in Cent)



Income Distributions (2003-2014) - Financial Year-end 30 June



A cash investment of €1,000 on 1 January 1991 (date of inauguration)

- would have bought 787.56 units
- was worth € 2,648 at 30 June 2014 an increase of 165%
- has increased its income from €60 p.a. in the first year to €87 p.a. in the financial year ended 30 June 2014 an increase of 44%

A cash investment of €1,000 on 1 July 2014

- would have bought 293.93 units based on the offer price of 340.22 cent (325.86 units on 1 July 2013)
- would provide an expected annual income of circa €32 in the first year (based on an interim distribution of 4.0 cent and an *estimated* final dividend of 7.0 cent)

Past performance is not necessarily a guide to the future and the value of the units can go down as well as up.

ACCOUNTS

The accounts of the Trust are audited by PricewaterhouseCoopers, Chartered Accountants and Registered Auditors. The following abstract from the audited figures summarises the period under

review.

INCOME AND DISTRIBUTION

	2014	2013
	€′000	€′000
Income	6,406	6,862
Expenses	<u>(26)</u>	<u>(23)</u>
Net Income available for distribution	<i>6,380</i>	6,839
Distribution (Deficit)/Surplus Income after distribution	<u>(6,138)</u> 242	<u>(6,098)</u> 741
	242	/41
Transfer to/(from) Dividend Equalisation Reserve	<u>242</u>	<u>741</u>
BALANCE SHEET		
	2014	2013
	£′000	€′000
	000	
Investments at Market Value	<u>181,936</u>	<u>159,155</u>
Current Assets	0.400	0.050
Debtors Cash at Bank	3,490	3,250
	3,490	3,250
Current Liabilities		
Financial Instruments	(4,180)	(151)
Creditors	(72)	(73)
Net Current Assets	(762)	3,026
NET GUITEIIL ASSELS	(702)	<u>3,020</u>
Trust Capital Fund	<u>181,174</u>	<u>162,181</u>

Copies of the audited accounts with full portfolio details can be obtained by writing to the Chief Officer and Secretary of The Representative Church Body.

HJ Saville Chairman of Investment Committee 17 November 2014

TRUST DEED	Dated 5 February 1991 [Charities Act 1961]
TRUSTEE	The Representative Church Body Church of Ireland House Church Avenue Rathmines Dublin 6
	Telephone: +353 1 4978422 invest@rcbdub.org
AUDITORS	PricewaterhouseCoopers One Spencer Dock North Wall Quay Dublin 1
BANKERS	Bank of Ireland Baggot Street & College Green Dublin 2

RCB INVESTMENT COMMITTEE (at 17 November 2014)

Mr Henry Saville (Chairman)

Mr Tim McCormickMs Hilary PrenticeMr Terence ForsythMr Roy BensonMr David SmithMr Roy Benson